


Slate



Concise and Intuitive

With Slate, you can choose to furnish any workspace with either modular or configured elements. Modular casegoods offer maximum choice and scalability with extensive features and options. Modules combine and integrate as dictated by work and space needs. As change and growth happen, Slate keeps pace. Modules can be swapped out, added, or taken away.











Pull out shelf with storage tray

Waste receptacle

Power options







Console unit with access cabinet

6

Storage tower

Pull out waste receptacle

Box/box/file pedestal

Technology drawer



Options inspire productivity

Sitting in the same position all day can be hard on your health and even harder on your ability to get work done. Height-adjustable work surfaces and key features make it easy to create a collaborative, personalized environment for every part of a workday.

Charging drawer







A broad family of solutions

Full product information

View or download the online price list for complete specification information and statement of line.

Thought starters



































promoted the belief that good design can development, marketing, and sales support inspire people to live, work, and learn better. for each of their designs. Recent awards The studio's collaborative, hands-on work for CSD Studio's products include Best of style provides better solutions to address Competition at NeoCon, Best of Year award,

CSD Studio







